# Early Years Foundation Stage 'Starting School'









# Welcome to New Lubbesthorpe School!

We are so excited about meeting your family and getting to know your child as they begin their school journey here with us at New Lubbesthorpe Primary School.

This meeting aims to give you all the information you need to help you and your child prepare for school and support you with those first few weeks.

We are looking forward to working with you.



# **Early Years Curriculum**

At New Lubbesthorpe Primary School, activities in Foundation Stage are carefully planned and organised in order to provide a range of learning experiences in line with the **Early Years Foundation Stage Curriculum**.

There are **7 Areas of Learning** in the Early Years Foundation Stage (EYFS), which activities are planned around:

- Personal, Social and Emotional Development
- Physical Development
- Communication and Language
- Literacy
- Mathematics
- Understanding the World
- Expressive Arts and Design





#### Personal, Social and Emotional Development

PSED supports children to learn to get on with others and make friends, understand and talk about feelings, learn about 'right' and 'wrong', develop independence and ultimately feel good about themselves.

Children's early PSED has a huge impact on their later well-being, learning achievement and economic success too.

Self confidence and self awareness

Managing feelings and behaviour

Making relationships









#### **Physical Development**

Moving and handling - skills enabling children to show good control and coordination in large and small movements. Children are able to handle equipment and tools effectively, including pencils for writing.

Health and self care - children knowing the importance of good health which includes physical exercise and a healthy diet. Children are able to manage their own basic hygiene and personal needs successfully, including dressing and going to the toilet independently







#### **Communication and Language**

As children develop speaking and listening skills, they're building the foundations for literacy and learning.



**Listening and attention** - these skills support language learning and include the ability to discriminate sounds and maintain and monitor attention in a shared context.

Understanding - young children gradually develop the ability to understand words in context, beginning with single words and building on this with phrases and more and more complex sentences.

**Speaking** - this allows children to express their feelings, needs and wants, their thoughts and ideas and be able to talk about what has happened and about creative or imaginative events.





#### Literacy

OWLS

Reading: To be ready to start reading, children need to have a variety of skills in place. These early reading skills include matching, rhyming, awareness of phonics and the skills associated with language development such as listening, attention, alliteration and sound discrimination.

Writing: Learning to write is closely linked to a child's <u>physical development</u>. Before children can control the muscles in their hands, they need to develop their gross motor skills (those that need large or whole body movements).





## How can you help with writing?

We encourage and value all children's attempts to write independently. We practise writing in many different ways, forming letters using paint, water and paintbrushes, sky writing, rolling playdough letters, writing in sand, tracing.

- Access to a selection of writing implements
- Encourage good pencil grip
- Support with writing their name and forming letters
- Painting or chalking letters or their name
- Encourage writing words to accompany their own pictures



## How can you help with reading?

- Keep sessions short 10 minutes
- Praise, praise, praise again: make the time fun and enjoyable
- Read together as often as possible
- In the beginning share books without words and discuss together or read a story to your child which they can then retell back to you in their own words
- Talk about the story and pictures
- Ask questions before, during and after reading
- Point at the words as you read together
- Be a role model







#### **Mathematics**

There's more to maths than counting!

**Numbers** - children learn to count and the value of numbers, higher and lower. These skills support them to solve problems, use money and calculate more or less.

**Shape, Space and Measure** - these skills support children to understand size, weight, capacity, position, distance, time and money and compare quantities, objects and solve problems.







#### Understanding the World

**Understanding of the World** is about how children get to know about other people, the place where they live and about all aspects of the environment.

**People and Communities**- developing an understanding of the past helps to learn about how other people are different from them, yet share some of the same characteristics and ideas.

**The World**- develops as children take notice of everything around them including places and things in the natural environment. This awareness is extended by visiting places and finding out about different elements of environments.

**Technology**- Recognising the role of technology at home or school helps children to identify the different types of technology and what they are used for.







#### **Expressive Arts and Design**

Expressive Arts and Design involves supporting children to explore and play with a wide range of media and materials

Providing opportunities and encouragement for sharing their thoughts, ideas, and feelings through a variety of activities in art, music, movement, dance, role-play, and design and technology





#### Characteristics of Effective Learning

These are a key element in the EYFS. They detail the ways in which children should be learning from their environment, experiences and activities. Children up to the age of five should all be displaying the characteristics of effective learning every day.

#### There are 3 main areas......



#### Playing and exploring – engagement

- Finding out and exploring
- Playing with what they know
- Being willing to 'have a go'





#### Characteristics of Effective Learning

#### **Active learning** – motivation

- Being involved and concentrating
- Keeping trying
- Enjoying achieving what they set out to do



#### Creating and thinking critically – thinking

- Having their own ideas
- Making links
- Choosing ways to do things







# Planning

Planning is carried out using a topic-based approach, following the children's interests and responding to specific events.

Continuous provision allows children to self access resources and by being able to return to their explorations and consolidate their learning, over the course of a day or a more extended period.





#### Independence

Children need to be able to develop Self care skills for school and their own self esteem. Help your child to have a 'can do' independent attitude to the following

- Toilet
- Hand washing
- Tissues
- Food
- Dressing
- Putting on a coat
- Walking rather than pram



Independence and a 'can do' attitude will help your child develop and feel confident about themselves and what they can do, which has a positive impact on all of their learning.



# 10 ways to help your child before they start school

- Say their name
- Talk about colours, animals and the world around them
- Counting objects e.g. cars, people, toys, cakes, stairs
- Have a go at writing, colouring and drawing
- Sing nursery rhymes
- Share toys
- Share a book with an adult
- Recognise their name written down
- Complete simple jigsaws
- Use scissors, pencils and glue safely
- Outdoor play e.g. climbing, throwing and catching a ball, skipping and hopping





#### Valuing Parents

We value the contributions that parents make to their child's education.

#### Opportunities to do this can be through:

- Reading to your child
- Hearing your child read their reading book
- Talking through their day-what did they enjoy most?
- Helping your child to learn phonics sounds and tricky words
- Cooking together
- Singing songs and rhymes
- Talking about the world around them





# Learning Journeys

- Individual **Learning Journeys** are kept by staff to record the activities your child participates in and undertakes, as well as their progress in specific skills.
- Throughout the year, staff will record your child's learning in their Learning Journey. This will form a unique record of your child's learning and development. It will contain samples of work, photographs and staff observations.



You are welcome to look at these at any time •



# Home Learning

**Reading**- We begin by sending home books for you to share together

Phonics – Sounds to learn and play games with

A weekly task- based around an area of learning

**WOW Moments-** We like to hear about what the children get up to outside of school too.





Stay and Play

We encourage parents and grandparents to join us for our regular stay and play sessions throughout the year.

These are usually based around a topic or theme.







#### Uniform

It is expected that all our pupils will wear school uniform with pride.

We believe it gives our school a smart appearance whilst allowing for a certain amount of individuality.

We encourage you to support the school in this matter

Can be purchased though <a href="https://www.yourschooluniform.com">www.yourschooluniform.com</a> or through Leading Supermarkets.



#### Uniform

#### PLEASE LABEL EVERYTHING!!!!!

# Boys black trousers white shirt or polo shirt black shoes Red fleece/sweatshirt/jumper

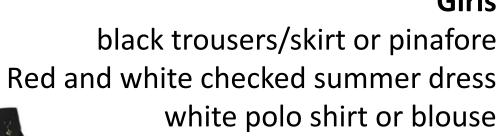






black shoes

**Girls** 



Red fleece/sweatshirt/cardigan



## Other essentials

P.E. Kit – White t-shirt and black shorts

Jogging bottoms for colder months

Black plimsolls all to go into a PE bag available online.

Water bottle - clearly labelled with your child's full name and class.

Coat - clearly labelled with your child's full name and class.

**Wellies** – clearly labelled with your child's full name and class.

Book Bag- clearly labelled with your child's full name and class.

**Sun hat** in warm weather – clearly labelled with your child's full name and class. Please apply sun cream before your child comes to school.



# Nursery and Pre-School Visits

We will visit each child in their current setting throughout next few weeks and invite Pre-School to visit us at our school.

During this visit we will spend time observing the children and finding about their interests. We will speak with key workers to find out as much information about your child.

You know your child best!

Meet the teacher appointments available on Wednesday 8<sup>th</sup> May Please sign up if you would like to make an appointment.





# Typical Daily Routine



8:50am Doors open to Foundation Stage

9:00am Doors close for registration

9:00am Teaching and Learning

10:40am Break time (KS1 & KS2)

11:00am Teaching and Learning

12:00am Lunch time

1:00pm Afternoon Registration

1:00pm Teaching and Learning

3:15pm Home time



# The First Few Weeks

We will find out what the children already know & can do and use this information to inform planning.

We would value any contributions you would like to make in helping us get to know your child's needs.

You will be invited to discuss your child's progress and how they have settled into school within the first term. You are welcome to discuss this at any time with myself though.





#### **Dates and Times**

**Before Summer Holidays** 

**Summer Term Nursery and Pre-School Visits** 

Wednesday 28<sup>th</sup> August & Thursday 29<sup>th</sup> August 9:30 until 3:00 1:1 (by appointment at New Lubbesthorpe School)

Monday 2<sup>nd</sup> September between 9.30 and 11.30 Stay and Play (Parents must stay with their child for this session, no siblings) Optional School dinner Please return reply slips if you haven't done so already.

Tuesday 3rd September 8.50 - 12.00 Tuesday 3rd September 1.00 - 3.15 Wednesday 4<sup>th</sup> September 8.50 - 12.00 Wednesday 4<sup>th</sup> September 1.00 - 3.15 Group 1 only (Surname A-H)
Group 2 only (Surname I-Z)
Group 2 only (Surname I-Z)
Group 1 only (Surname A-H)



#### **Dates and Times**

To help your child settle into school we will be operating a staggered entry into full time school after the summer holidays.

Day	Morning Session 8.50 -12.00	Afternoon Session 1.00 – 3.15
Tuesday 3rd September	Group 1	Group 2
Wednesday 4 <sup>th</sup> September	Group 2	Group 1
Thursday 5 <sup>th</sup> September	All children 8.50 – 1.00 including Lunch	
Friday 6 <sup>th</sup> September	All children 8.50 – 1.00 including Lunch	
Monday 9 <sup>th</sup> September	Group 1 and Group 2 in school full time 8.50am – 3.15pm	



#### **Dates and Times**

**Teddy Bears Tea 2pm Friday 13<sup>th</sup> September-** A chance for parents to come into school at the end of your child's first week to see what they have done. You will have the chance to meet with each other families and build relationships. You will also have the opportunity to talk to staff.

**Monday Drop in sessions -** First Monday of each month, you are welcome to drop in after school to look through your child's Learning Journey with them.

**Phonics open morning/afternoon** – Wednesday 25<sup>th</sup> September 2019 9am-10am or 2pm-3pm and evening 5pm-6pm

Maths open morning/afternoon – Tuesday 8<sup>th</sup> October 2019
9am-10am or 2pm-3pm and evening 5pm-6pm

**Stay and Play -** Wednesday 30<sup>th</sup> October 2019 9am-10am



#### Snacks and Lunch

#### www.coolmilk.com

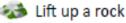
Fruit – Your child will receive a piece of fresh fruit daily

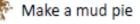
Milk- Children under 5 are entitled to free milk.

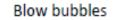
School dinner

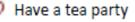


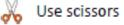












Roll down a hill

Complete a tricky puzzle

Play a board game

Climb a tree

Play in the rain

Make a model

Bake a cake

Tell someone about your day



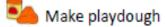
Get yourself dressed



Put your shoes on

Sing a nursery rhyme

● Recognise your name



Have a race



Play throw and catch

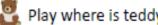


Look at a cloudy sky

Make a picture

Find leaves

🔏 Help hang the washing out

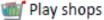


Make a healthy snack

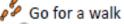
Make a shopping list

Make a magic potion





Make a musical instrument



Play Simon says

🤼 Go to the park

Play eye spy



Thread beads on a string

Help set the table

Help put the shopping away

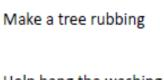
Dance to your favourit

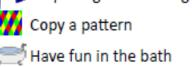
Use a knife, fork and s

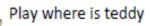
Share a hook













## Thank you!

Visit our Foundation Stage Learning Environment.

Talk to staff, they will be happy to help with any questions or queries.

Please speak to staff if you are interested in being part of the PTA or becoming a Governor.

Sample the delicious school meals

Find out about our school uniform and how you can order.





#### Last but not least.....

#### Check list:

- ☐ Have you booked your parent and teacher meeting Wednesday 28<sup>th</sup> or Thursday 29<sup>th</sup>
- ☐ Completed all Induction letter details (including Stay and Play/lunch order for parents for 2<sup>nd</sup> September) and handed in. (Available to complete tonight)
- ☐ Check website to order school uniform. Currently <a href="www.nl.primary.net">www.nl.primary.net</a> this will change to <a href="www.newlubbesthorpe.leics.sch.uk">www.newlubbesthorpe.leics.sch.uk</a>
- ☐ Complete all paperwork and bring to parent teacher meetings on 28<sup>th</sup> / 29<sup>th</sup> August, see checklist to see all papers required to be completed.





Thank you

Questions

